

Leader in quality and innovation – Made in Switzerland

As a leading manufacturer of accessories for power tools, Bosch puts its faith in excellent quality and customer benefit, which is why it develops and produces accessories itself. The appropriate accessory is therefore available for every application – be it sawing, routing, rasping, cutting, scraping, sanding or polishing, even in hard-to-reach areas.


For high-quality cuts at the best price/performance ratio, with all brands of multi-cutter power tools!



The new OIS (Oscillating Interface System)

Fits directly to Bosch, Fein, Makita, Milwaukee tools!

Thanks to the new Oscillating Interface System (OIS), the Bosch accessories are suitable to all common multi-tools for professionals, such as Bosch Multi-Cutter, FEIN Multimaster, Makita Multi-Tool or Milwaukee Multi-Tool. It is the first universal interface for professional tools.



Easier to choose the right blade for different materials





Grout and
Abrasive

Metal

Wood and Metal



Bosch is the first in the market to offer a color coding system in the OMT segment, which is a great added value for users and dealers. It is now easy to pick the right blade for different materials at the point of purchase and in the tool box.

Benefits

- ► I find the right blade much quicker in a dealer shop thanks to the color coding
- ► I can easily select the right blade in my tool box
- ► The new accessories fit also to my other branded tools without using any adaptor

Sales support

We prepared for you a Sales Package containing:

- ► Fold-out leaflet
- ► Side panel
- ▶ POS Film
- ► Giveaway item (desk mat)






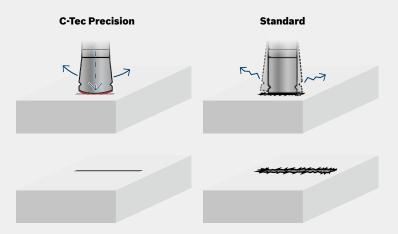


C-Tec Precision Plungecut Sawblades,

the unique curved cutting edge technology – always hit the line!



Precise, clean and smooth plunge cuts



Benefits

- No more guess working now, the blade allows me to hit the marked line directly
- ► The curved cutting edge bites into the material smoothly
- ► I feel much less vibration thanks to the curved design and the shape of the blade
- Result: Cleaner cut compared to a standard blade

Product overview C-Tec Precision

	Width	Length	Part No.
AIZ 32 EPB			2 608 661 864
Wood and Metal	32 mm	50 mm	2 608 661 867
			2 608 662 049
AIZ 32 BPB	32 mm	n 40 mm	2 608 661 863
Hard Wood			2 608 661 866
naru wood			2 608 662 048
AI7 32 FPC			2 608 661 862
Wood	32 mm	40 mm	2 608 661 865
WOOU			2 608 662 047

The first curved cutting edge design – **C-Tec Precision**

Bosch introduces the first curved cutting edge design for plungecut sawblade: the unique C-Tec Precision blade. The curved cutting edge results to precise, clean and smooth cut!





Precision plunge-cutting saw blades

AIZ 32 EPB BIM C-Tec Precision plunge-cutting saw blade Wood and Metal



32	50	2 608 661 864	1	1	646338
32	50	2 608 661 867	5	1	646369
32	50	2 608 662 049	1	25	720410





AIZ 32 BPB BIM C	-Tec Precision plu	nge-cutting saw bla	de Har	d Wood	t l	
32	40	2 608 661 863	1	1	646321	
32	40	2 608 661 866	5	1	646352	
32	40	2 608 662 048	1	25	720403	





AIZ 32 EPC HCS (C-lec Precision plu	nge-cutting saw bla	ade Wo	od		
32	40	2 608 661 862	1	1	646314	
32	40	2 608 661 865	5	1	646345	
32	40	2 608 662 047	1	25	720397	



Metal Max blades

AIZ 32 AT TC teeth plunge-cutting saw blade Metal, MetalMax



32	40	2 608 662 018	1	1	710152	
32	40	2 608 662 033	5	10	716581	
32	40	2 608 662 035	1	25	716604	





AIZ 20 AT TC teeth plunge-cutting	saw blade Metal, MetalMax
-----------------------------------	---------------------------

20	30	2 608 662 019	1	1	710169	
20	30	2 608 662 034	5	10	716598	



Cutting blades

AIZ 28 SWC HCS universal cutter with serrated edge



28	50	2 608 662 050	1	1	734585
28	50	2 608 662 051	5	10	734592
28	50	2 608 662 052	1	25	734608



Plunge-cutting saw blades appropriate for Fein Supercut



SAIZ 65 BB BIM P	lunge-cutting saw i	blade wood and Na	IIIS			
65	40	2 608 662 036	1	25	717618	

Depth stops appropriate for Bosch GOP 300 SCE Professional; PMF 190 E; PMF 250 CES (multi-cutter with collar)



Basic depth stop Four-stage adjustment

-	-	2 608 000 589	1	1	727297



Expert depth stop Variable adjustment

-	-	2 608 000 590	1	1	727303

Address

Robert Bosch GmbH XXXXXX XXXXXXXX YYYY YYYYYYYYYYYY www.bosch.com

Edition

1

Content to be adapted locally



Bosch Customer Service 01895 838 791

This number connects you to the Bosch Customer Service Team. It is there to answer your questions about technical matters and for customer service – quick and user-friendly. Outside office hours an answer phone will take your message.

